Gainsborough



## THE SMART & AFFORDABLE WAY TO ACCESS YOUR HOME



GWA Smarter Solutions





## MAKE COMING HOME EVEN MORE OF A PLEASURE

For over forty years, we've created high quality door hardware smart in both form and function.

Harnessing the most modern technology, now you can do more than just enter with style. G+ makes it simple to access your home in new ways, adding more convenience, security and style to how you live.

## WHAT IS G+?

We understand you're busy and may have your hands full in more ways than one. The G+ Access System lets you enter your home quickly and securely with the click of a button. But that's just the beginning.

Depending on how you live, the G+ Access System can be customised to suit your home. Entry points such as your front gate, front door, back door, garage door and more, can all be operated from one G+ Key – a discrete, stylish remote available in two designs.

As a starting point, the G+ Essentials Kit allows you to set up remote control access to your front/back home door. By installing G+ Smart Boxes, you can then connect other home devices, such as alarms or external lights, to your G+ Key.

This means you can now open your garage door, turn on your outside light, turn off your security alarm and unlock your front door, all from one G+ Key.

G+ goes beyond customised keyless entry to your home. Once inside, G+ Video Entry lets you see visitors before letting them in with touch screen technology to lock and unlock your door.

If you already have home automation, our G+ Home Hub is designed to work with your existing system. Control entry points, alarms, lighting and more, depending on your existing system's features.

G+. Smart. Simple.



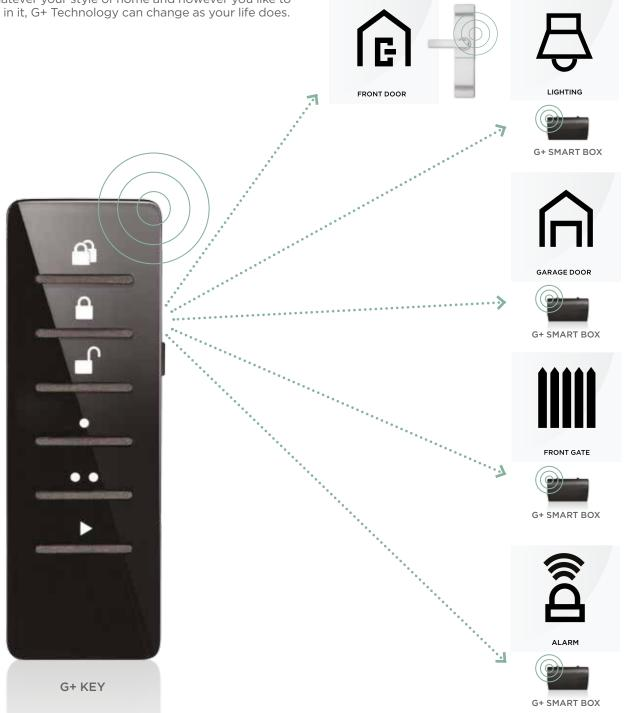
## HOW G+ WORKS

The building blocks of the patented G+ Access System are our G+ Smart Boxes.

### **SMART THINKING**

More than keyless entry to your home, placing G+ Smart Boxes discreetly near security and access devices in your home lets you control these additional devices via your G+ Key.

Whatever your style of home and however you like to live in it, G+ Technology can change as your life does.



## THE G+ ESSENTIALS

The G+ Key offers you three convenient lock modes depending on the level of security you need.

### **GETTING STARTED**

At its simplest, the G+ Essentials Kit offers remote access to your front door. Simply click your G+ Key to choose from three convenient lock modes – deadlock, privacy and passage available in a range of lever options – depending on the level of security you want.

Your smart G+ Key Premium comes with easy-to-find, soft-touch buttons that provides feedback light to the key indicating the action is completed.

**NOTE:** G+ Key Basic does not provide feedback light to the key.





NOTE: All styles available in electric, battery or mechanical options.

## ADD G+ SMART BOXES

G+ Smart Boxes can be installed in relevant areas in your home.

### **G+ SMART BOXES**

To link garage doors, gates, security lights or other security and access devices to your G+ Key, G+ Smart Boxes can be installed in relevant areas in your home.

- G+ Smart Box is required for each electric device you want to control.
- G+ Key will control one of the following 3 options:
  - -1G+ lockset and 7 devices
  - 2 G+ locksets and 4 devices
  - 10 devices



G+ SMART BOX

## ADD G+ VIDEO ENTRY

G+ Video Entry adds a new level of security and convenience to your home.

### VISIBLY MORE SECURE

G+ Video Entry adds a new level of security and convenience to your home.

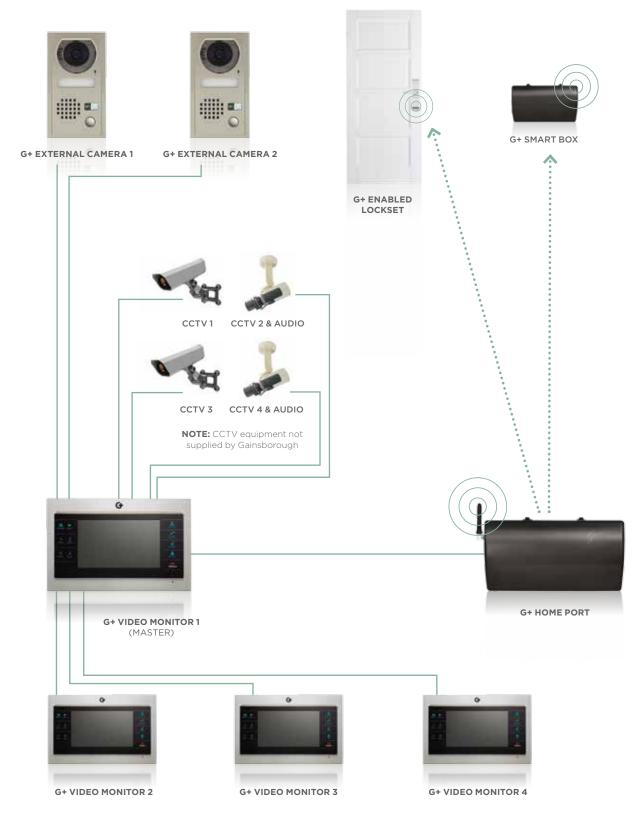
Available in two models, Horizon and Vista, the G+ Video Entry Kit lets you see visitors in the security of your own home before letting them in. When you're ready, you can unlock or lock your door from your internal monitor with peace of mind. For further convenience, the G+ Video Entry Kit also allows you to control other G+ enabled devices from your G+ Video Entry internal monitor.





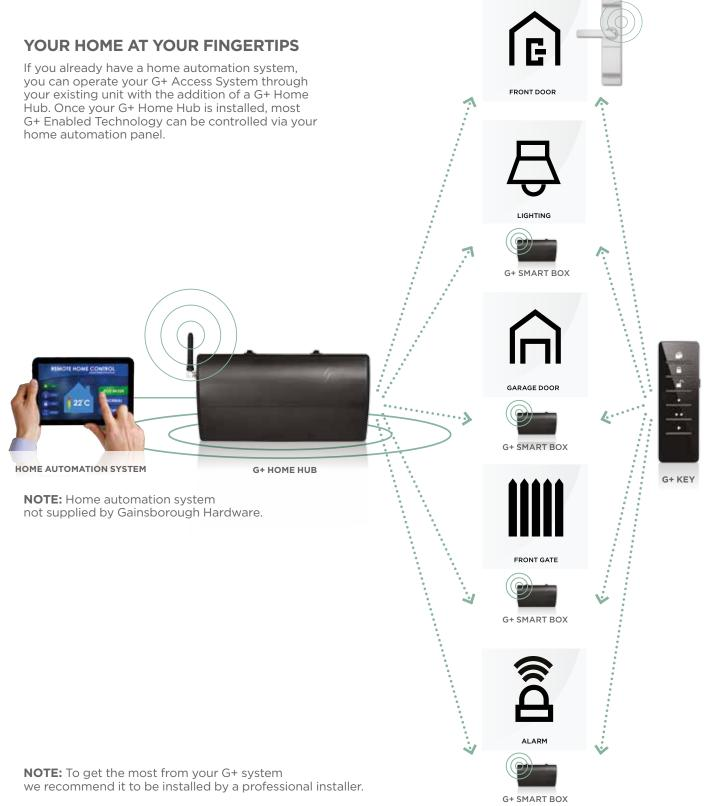
## G+ VIDEO ENTRY

G+ Video Entry Kit also allows you to control other G+ enabled devices from your G+ Video Entry Internal Monitor.



# ADD G+ HOME HUB

Operate your G+ Access System through your existing home automation system with the addition of a G+ Home Hub.



## EASY STEPS TO DESIGN YOUR SMART SOLUTION

Every part of the G+ Access System is designed to link effortlessly with other G+ devices. This means you can continue to expand and customise your system in the future.

## EASY STEPS TO DESIGN YOUR SMART SOLUTION

Every part of the G+ Access System is designed to link effortlessly with other G+ Devices. This means you can continue to expand and customise your system in the future.

Choose your G+ Access System in 6 easy steps.

### > STEP 1 CHOOSE YOUR SYSTEM

#### ELECTRIC SYSTEM

Access your home faster and easier with the electric G+ Lockset. Choose from four lever designs, each with three different modes: deadlock, privacy and passage. For additional security, the G+ Key provides a feedback light to the key showing the action of locking or unlocking is completed.

#### G+ KEY PREMIUM

Enjoy easier, electronic access to your home with a single G+ Key. Your G+ Key Premium indicates whether your door is locked or unlocked and the key itself can be locked to avoid accidental use.

BATTERY SYSTEM

G+ Locksets are also available in a battery version. Choose from the same lever designs as the electric range, the battery version will also work with any G+ Key, is easy to install and runs on four AAA batteries.

#### G+ KEY BASIC

We also offer entry control via a G+ Key Basic. Enjoy the same electronic access without the feedback light to the key showing the action of locking or unlocking is completed.



G+ KEY

...

**NOTE:** All G+ Locksets have only been tested on wooden doors and frames and are suitable for doors between 34-45mm thick, with a maximum gap between the door and the frame to be no greater than 5mm.

NOTE: A G+ Key can control two independent locksets.

### > STEP 2 CHOOSE YOUR LOCKSET AND LEVER DESIGN

**INTERNAL VIEW** 

#### **EXTERNAL VIEW** LOCKSETS



LOCKSETS



**VOLT ANGULAR** Shown in Satin Chrome



VOLT FOLD

Shown in Bright Chrome

**VOLT TILT** 

Shown in Satin Chrome



VOLT VERGE Shown in Satin Chrome



**VOLT ANGULAR** 

Shown in Satin Chrome









APEX ANGULAR







APEX VERGE Shown in Satin Chrome

APEX VERGE Shown in Satin Chrome

Shown in Satin Chrome



APEX TILT Shown in Satin Chrome



Our range also includes mechanical lockset designs to match the G+ Access System, which means you can create a co-ordinated look and feel throughout the house.

### > STEP 3 CHOOSE THE NUMBER OF SMART BOXES YOU REQUIRE

#### **G+ SMART BOX**

G+ Smart Boxes link other electric devices in your home to your G+ Access System. Control garage doors, gates, security lights, alarms and other security and access devices, all from a single G+ Key.

NOTE: G+ Smart key will control one of the following 3 options.

- 1 lockset and 7 devices


- 2 locksets and 4 devices
- 10 devices

**NOTE:** One G+ Smart Box is required for each electric device you want to control.



G+ SMART BOX CONNECTS TO:





# SMART ADDITIONS

### > STEP 4 CHOOSE YOUR VIDEO ENTRY

#### G+ VIDEO ENTRY KIT VISTA

The G+ Video Entry Vista Kit comes with an internal screen in a modern white finish and also includes an integrated external camera. The system complements any home and can connect up to three rooms.

#### G+ VIDEO ENTRY KIT HORIZON

The G+ Video Entry Horizon Kit comes with an internal screen in a stylish silver finish and also includes an integrated external camera. The system fits discretely into your home and can connect up to three rooms.





**NOTE**: G+ Video Entry Kits come complete with G+ Home Port.

NOTE: G+ Video Entry Kits can be connected to other home security systems/cameras.

NOTE: G+ Video Monitor and G+ External Camera can be purchased seperately.

Disclaimer: G+ Video Entry models may vary from those images shown

### > OPTIONAL CHOOSE YOUR HOME HUB

#### G+ HOME HUB

The G+ Home Hub connects your G+ Devices to an existing home automation system. Operate most of your G+ Enabled Devices, such as your front door, from your home automation panel.

**Note**: One G+ Home Hub will link either one G+ Lockset or three G+ Smart Boxes to your home automation system. Mutiple G+ Home Hubs may be required.



G+ HOME HUB CONNECTS TO:



## ACCESSORIES

### **G+ ENTRY KEYPADS**

#### KEYPAD STREAMLINE (BASIC )

Stylish streamline metal design keypad that gives you the flexibility to enter your home without the need to carry your keys.

Vandal and weather resistant with robust sealed construction for outdoor applications.



**NOTE:** Controller PAC2 included.

#### KEYPAD STREAMLINE (PREMIUM)

Stylish streamline metal design keypad that comes with a proximity reader and a fob for added convenience to enter your home.

Vandal and weather resistant with robust sealed construction for outdoor applications.



#### KEYPAD ELLIPSE (BASIC)

Stylish curved metal design keypad that gives you the flexibility to enter your home without the need to carry your keys.

Vandal and weather resistant with robust sealed construction for outdoor applications.



**NOTE:** Controller PAC2 included.

#### KEYPAD ELLIPSE (PREMIUM)

Stylish curved metal design keypad that comes with a proximity reader and a fob for added convenience to enter your home.

Vandal and weather resistant with robust sealed construction for outdoor applications.



### **OTHER ACCESSORIES**





G+ makes it simple to access your home in new ways, adding more convenience, security and style to how you live.





Gainsborough Hardware Industries Limited

### Hotline 13 14 18

Head Office 31-33 Alfred Street Blackburn, VIC 3130 PO Box 330, Blackburn VIC

Telephone 03 9877 1555 Admin & Export Fax +61 (0)3 9894 1599 Email ghisales@gwagroup.com.au Sales Hotline 13 14 18 Sales Fax Hotline 13 18 14

www.mygplus.com.au

NSW 45 Sammut St Smithfield NSW 2164

SA 32 Jacobsen Cres Holden Hill SA 5088 **QLD** 241 Elliott Rd Banyo QLD 4014

PO Box 330

Blackburn

TAS

VIC

WA 48 Luisini Road Wangara WA 6065 VIC 94-98 Micro Circuit Dandenong VIC 3175

This document contains general information only and is in no way to be regarded as a complete and comprehensive guide. Gainsborough Hardware Industries Limited ACN 004 792 269 ("Gainsborough Hardware") makes no representation about the content and suitability of this information for any purpose. You should exercise your own independent skill and judgement before you rely on this document and obtain appropriate advice relevant to your particular circumstances. The information is provided "as is" and without express or implied warranty. Gainsborough Hardware disclaims all warranties, including all implied warranties as to merchantability or fitness. In no event shall the Gainsborough Hardware be liable for any direct, special, indirect or consequential damages or any damages whatsoever resulting from loss of income or profits, whether in an action of contract, negligence or other tortious action, arising in connection with the use or performance of the information in this document. The availability of products set out in this document is not guaranteed and Gainsborough Hardware reserves the right to alter, amend or delete any part of this document without prior notice. This disclaimer is subject to any contrary legislative provisions. **TAKE CARE! electricity kills.** Switches, power outlets and other fixed wire products must be installed by a licensed electrical contractor or similarly qualified person.

